



There's a Kampa awning for everyone

No one has more experience of lightweight and inflatable awnings than Kampa. We understand that your awning is an important extension to your caravan and you would like the same quality, design and ease of use that your caravan gives. Kampa awnings provide first class accommodation on site, the simplest set up and take down and structurally are the most secure.

Our newest innovations bring you the very latest enhancements and introduce new models to ensure that Kampa awnings remain the very finest available. These bestselling awnings have been further developed to ensure that they offer the highest quality design, materials and function. You will be proud to pair your caravan with a Kampa awning.

2019 sees the introduction of new features across many awnings in both our poled and inflatable ranges. We've followed up the successful launch of the Ace AIR All-Season, our first seasonal pitch inflatable awning, and the Rally AIR Pro Grande, a spacious three metre deep awning, with the Grande AIR All-Season, a brilliant combination of the two. This year also sees the introduction of the Club AIR Pro awning, an entirely new design of inflatable awning which effortlessly combines form and function. Familiar styling, rigid construction, and a striking front apex set the Club apart, an instant Kampa classic. Our poled rally and Rally Pro models have also been significantly improved, featuring lightweight aluminium frames for reduced weight and easier handling.



Grande AIR All-Season

New for 2019, a seasonal pitch awning where versatility is assured. Optional extensions can be fitted to either or both sides. Available in 330 and 390 sizes.

Page 12



Ace AIR Pro

Europe's most sought-after awning, offering great style whilst remaining completely functional. Available in 300, 400 and 500 sizes.

Page 16







Ace AIR All-Season

Perfect for seasonal pitches or extended stays in sunny climes. The ultimate in style and durability.

Page 10



Frontier AIR Pro

If it's space that you require then the Frontier will meet all your requirements. Available in 300 and 400 sizes.

Page 14



Club AIR Pro

New for 2019, the Club's modern yet classic styling is certain to turn heads. Available in 330, 390 and 450 sizes.

Page 18



Club AIR Pro Plus

New for 2019, the Club Plus offers all the features and functionality of our new Club awnings with an integral extension for extended living space.

Page 20



caravans - the Pop AIR is the first purpose-made inflatable awning. Available to fit the Eriba Touring range but also suits other pop-up caravans.

Essential extra space for pop-up

Page 30

Pop AIR Pro



Building on the success of our famous Rally models, but with a huge three metre depth. Available in 330 and 390 sizes.

Page 22



Revo Zip

A speedy roll-out awning with the option to quickly zip on a Privacy Room.

Page 32



Rally AIR Pro Plus

All the great features of our bestselling Rally AIR Pro but with a large built-in side extension. Perfect for storage, sleeping, living and as a wet weather entrance. Available in 260 and 390 sizes.

Page 24



Ace Pro

The ultimate in lightweight poled awning design. The Ace is a stylish addition to your caravan and provides loads of fantastic living space. Available in a 400 size.

Page 34

Rally AIR Pro

Europe's best-selling inflatable awnings. There's a size to suit all caravans and needs. Available in 200. 260, 330 and 390 sizes.

Page 26



Sunshine AIR Pro

300 and 400 sizes.

Page 28

A simple product made even

simpler with the inclusion of our

inflatable technology. Available in

Rally Pro

An incredibly high specification awning. Available in 200, 260, 330 and 390 sizes.

Page 36



Rally

The famous Rally in its updated format is now even better value than ever. Available in 200, 260, 330 and 390

Page 38

Store/Store AIR

New for 2019, a free-standing storage solution. Available with an aluminium or inflatable frame.

Page 29



Accessories and Options

Kampa awnings can be customised to suit your own needs. We offer a comprehensive range of optional equipment that can be ordered with your awning.

Page 39



Kampa AIR Awnings

The future in your hands

Kampa AIR awnings have revolutionised caravanning. Our AirFrame system is trusted by tens of thousands of caravanners owners across Europe and further afield. Gone are traditional metal or fibreglass poles, replaced by a strong, high pressure inflatable AirFrame system. No more struggling with the awning frame and trying to find the correct pole, our AirFrame is already attached to the awning for simple one step set-up.

How does it work?

It's simple – traditional poles have been replaced with an inflatable AirFrame that is always attached to the awning. Individual AirPoles are linked together allowing for the entire awning to be inflated from a single inflation point. This rigid AirFrame results in an exceptionally strong awning, probably stronger than a steel frame. Each awning comes supplied with a high-volume hand pump and with this pump a Rally AIR Pro 260 can be fully inflated in less than 60 seconds. For the ultimate in ease our optional Gale electric pump is also available.

What's the set-up procedure?

It's never been easier, just follow these simple steps:

- 1) Thread the awning onto the awning rail of your caravan. Kampa AIR awnings are lightweight making it much easier than a conventional awning. All Kampa AIR awnings have zip-out panels that can be removed to reduce the weight further.
- 2) Peg down the four corners of the awning.
- 3) Attach the pump to the inflation point and pump until inflated.
- 4) Peg down the intermediate pegging points and guy lines. That's it! The easiest awnings ever.

Other advantages

- As well as being the easiest awning to set-up, they're also the easiest to take-down.
- Kampa AIR awnings are lighter than awnings with conventional poles.
- With no metal or fibreglass poles there's nothing to damage your caravan. Soft AirPoles rest against your caravan with no other attachment.
- The AirFrame is always attached you're never going to forget or lose your poles.
- Whilst the AirFrame is very rigid, it can flex in the wind meaning that you'll never break or bend a pole.
- Our AIR awnings are made with class leading materials and are produced by skilled craftsmen.

* see website for details









The Kampa AirFrame Advantage

The AirFrame is incredibly durable and under normal conditions will not fail. Each AirPole is made of a strong TPU inflation tube that is zipped into a tough reinforced Oxford Polyester/PE cover which is then zipped into a heavy duty polyester sleeve in the awning. The AirPoles are well protected and need no maintenance. Whilst tested to 22 psi, the AirFrame system best functions when inflated to 9 psi and is suitable for both hot and cold climates as well as extreme changes in temperature. This is substantially higher than other inflatable awnings and ensures that Kampa AIR awnings are the strongest and most stable available.

Why buy a Kampa AIR awning?

Experience

Kampa are pioneers and world leaders in inflatable awning technology. We're the market leaders and have extensive knowledge and experience. The people behind Kampa awnings have over forty years of continuous expertise in awning design. Since we launched our inflatable awnings in 2013, tens of thousands of caravanners across the world have the benefits of a Kampa AIR awning.

Technology

No awning is quicker or easier to set up than one of our inflatable awnings. All Kampa AIR awnings inflate from just one external inflation point. That's one inflation point from where the whole awning is inflated – there are no



additional poles to inflate individually and insert. Kampa AIR awnings are the easiest to take down too. The AirFrame is integral and remains in situ, each AirPole is connected meaning there is no need to individually deflate each AirPole. The entire awning is deflated through quick release deflation valves at the base of each leg.

Choice

Kampa offers the most comprehensive range. For 2019 we have over twenty-five different inflatable caravan awnings, available in an array of sizes to suit your needs. Whether you need an awning for a weekend away or for a seasonal pitch, Kampa has a model for you. Customise your awning with our range of optional equipment including annexes, carpets, roof linings and our fantastic SabreLink lighting system.



Whilst tested to 22 psi, the AirFrame system best functions when inflated to 9 psi and is suitable for both hot and cold climates as well as extreme changes in temperature.

As the AirFrame system can cope with extreme changes in temperature, Kampa awnings do not use 'pressure relief valves' as these would unnecessarily expel air from the awning, reducing the stability and requiring more air to be added.

The below chart displays how the air pressure in the AirFrame will vary in different temperatures:

AirPole Pressure	Temperature
12.0 psi	50°C / 122°F
10.5 psi	40°C / 104°F
9.7 psi	30°C / 86°F
9 psi	20°C / 68°F
8.2 psi	10°C / 50°F
7.5 psi	0°C / 32°F
6.7 psi	-10°C / 14°F
5.9 psi	-20°C / -4°F
5.2 psi	-30°C / -22°F



An awning inflated to 9 psi at 20°C (68°F) will only increase to 10.5 psi at 40°C (104°F), well within the awnings tested maximum air pressure of 22 psi.







Specifications

	Depth (cm)	Rysheet breathable Weathershield™ Four-Season	Rysheet double coated Weathershield™ Pro	Hysheet coated Weathershield™	Frame – TPU AirFrame with one-point inflation	Frame – Aluminium with adjustable legs	Frame – Fibreglass/aluminium with adjustable legs	Seams hot air taped	Seams sewn with waterproof thread	Windows - Crystal Clear for a great view out	Ryscreen in side door panels	Large flyscreen in right-hand side window	Large flyscreen in left-hand side window	Zips: Kampa heavy duty no. 10 with weather protection	e Mud flaps – internal with pegging eyelets	Seal to caravan – bumper pads with optional rear upright poles or Limpet System	Draught skirt – included to keep draughts out from under the caravan	Zip-out side panels	Zip-out front panels	Roll-to-side front panels	Roll-up centre panel	Roll-up front panels	Skylights in roof	Curtains on all windows	Interior blinds on all windows	External window blinds	AccessoryTrack*** - ready to accept optional equipment	SabreLink™ Ready – easy fitment of SabreLink™ lighting	Mesh Panel Ready – mesh ventilation panels can be fitted	Limpet ^m Fix System Ready
Ace AIR All-Season	300	•			•				•	•	•				Double				•											
Grande AIR AII-Season	300	•			•				•	•	•			•																•
Frontier AIR Pro	300								PART																					
Ace AIR Pro	300		•		•			•	PART					•		•	•													•
Club AIR Pro	275		•		•			•	PART	•	•				•			•					•	•					•	
Club AIR Pro Plus	275		•		•			•	PART	•	•	•	•	•		•	•	•					•	•						
Grande AIR Pro	300				•				PART						•			•												
Rally AIR Pro Plus	250				•			•	PART				•		•			•		•							•	•		
Rally AIR Pro	250		•		•			•	PART						•			•									•			•
Sunshine AIR Pro	250		•		•			•	PART	•				•																
Pop AIR Pro	245		•		•			•	PART	•					•			Ŧ												
Revo Zip	145-250			PVC					PART	•					•			•												
Ace	300								PART						•			•												
Rally Pro	250								PART						•			•			390									
Rally	250								PART																					

More reasons to buy a Kampa awning



Kampa awnings have upright front wall panels allowing full use of the interior space. The front headroom is exceptional, allowing an unobstructed view out. They also offer a generous



Large Crystal Clear windows ensure a great view out. All windows come with internal blinds or curtains on easy-slide track for privacy.



Zip-out panels reduce the weight you have to pull through the awning rail (minimum awning



The easiest set up. Whether

it's inflatable or poled, Kampa

awnings are the easiest to set up. The whole operation can be achieved in minutes.


Kampa awnings come in oversized carry bags making them easier to repack.

All Kampa awnings come with fixings ready to accept our optional Storm Tie Down system.



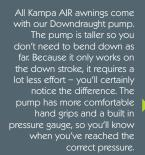
Our awnings have strong mudwalls with integral eyelets to keep out draughts.







Where applicable our caravan awnings come with a skirt to prevent draughts from under the caravan.








So simple

to set-up!

Our Materials





Weathershield™ Four-Season

Tested in the sunniest parts of Australia and the wettest places in Europe to make sure it's able to cope with extended exposure to the elements. The material is breathable and extremely durable.





Weathershield™ Pro

Our iconic fabric that we use extensively throughout the range has proved itself time and time again. We've made improvements to the UV protection and the coatings to make sure that Weathershield** Pro continues to be market leading.

Weathershield™

Durable and extremely weather resistant, this material's been protecting caravanners since 2008. We've improved the coatings to make it even better.

Weathershield[®]









ACE AR 400

- an awning for all seasons

If you want a seasonal pitch awning that is just as easy to set up as our other inflatable awnings, then this is the awning for you. The Ace AIR All-Season has been designed to be set up for extended periods of time and every component has been selected to cope with extremes of weather. The Four-Season fabric has been tested in the hottest, sunniest parts of Australia to ensure that it's suitable for use in this awning. The Ace AIR All-Season features our latest Dual-Pitch Roof System and double mud wall, ensuring it's stands up to the worst of the weather.

This awning has all the features of our Ace awnings but also comes with a protective canopy, exterior roll back blinds on all windows, a washable base panel and a storm tie-down kit as standard.

Model	Code	Width	Depth	Pack Size cm	Weight	Min. Weight	
Ace AIR All-Season 400	CE7173	400 cm	300 cm	97 x 47 + 108 x 21.5	25.8 + 14.2 Kg	24.8 Kg	
All-Season Tall Annexe	CE7378	180 cm	200 cm	85 x 31	12 Kg	-	



















All windows have external zipped blinds for added protection and privacy













Model	Code	Width	Depth	Pack Size cm	Weight	Min. Weight	
Grande AIR All-Season 330	AW1010	330 cm	300 cm	97 x 37.5 + 108 x 20	29.3 + 7.04 Kg	28.3 Kg	
Grande AIR All-Season 390	AW1011	390 cm	300 cm	97 x 45.5 + 108 x 20	31.8 + 7.04 Kg	30.8 Kg	
Grande AIR All-Season Extension L/H	AA0001	190 cm	300 cm	83 x 31	16.7 Kg	-	
Grande AIR All-Season Extension R/H	AA0002	190 cm	300 cm	83 x 31	16.7 Kg	-	
Grande AIR Extension Inner Tent L/H	AA3003	180 cm	275 cm	-	-	-	
Grande AIR Extension Inner Tent R/H	AA3004	180 cm	275 cm	-	-	-	
All-Season Tall Annexe	CE7378	180 cm	200 cm	85 x 31	12 Kg	-	











Kampa® CRO FRONTIER AIR

Frontier AIR Pro 400

- space and elegance

If it's space that you require then the Frontier will meet all your requirements as it's one of the largest awnings available. The Frontier 400 is eight metres wide yet it only needs a caravan with a horizontal awning rail of just over four metres. The Frontier 300 is seven metres wide yet it only needs a horizontal rail of just over three metres. The maximum depth of both sizes is an impressive three metres.

As with all Kampa AIR awnings, the Frontier is inflated through a single inflation point and the front panels can be removed to make it easier to thread the awning onto the caravan. Once set up you can revel in the large open inside space with loads of room for furniture and all your other caravanning paraphernalia.

All the centre panels can be zipped down, veranda style, rolled to the side as a doorway or completely removed. You can zip in mesh panels for those hot days when you want to keep the insects out and these can remain in situ behind the front panels. Each of the end extensions has its own front door and a window in the rear panel so, if the extension covers your caravan window, you can still see out into the awning. The rear panels also have zipped access for any lockers behind them.



Windows in both rear panels allow a clear view out of the caravan.



















Model	Code	Width	Depth	Pack Size cm	Weight	Min. Weight	
Frontier AIR Pro 300	AW1001	700 cm	300 cm	97 x 46.5	37.8 Kg	35.8 Kg	
Frontier AIR Pro 400	CE7172	800 cm	300 cm	97 x 50	41.2 Kg	37.7 Kg	
Inner Tent (fits right)	CE7414	190 cm	250 cm	-	-	-	
Inner Tent (fits left)	AA3005	190 cm	250 cm	-	-	-	
Sun Wing 300	CE7024	-	250 cm	83 x 9	12 Kg	-	
Sun Wing 400	CE7026	-	250 cm	83 x 13	16.3 Kg	-	







and all lights.			- 40	000007-000			
Model	Code	Width	Depth	Pack Size cm	Weight	Min. Weight	
Ace AIR Pro 300	CE7174	300 cm	300 cm	97 x 41	22.7 Kg	17.9 Kg	
Ace AIR Pro 400	CE7175	400 cm	300 cm	97 x 44.5	28.1 Kg	21.8 Kg	
Ace AIR Pro 500	CE7176	500 cm	300 cm	97 x 45.5	30.6 Kg	24.3 Kg	
Pro Tall Annexe	CE7379	180 cm	200 cm	70 x 28	9 Kg	-	
Pro Conservatory	CE7380	180 cm	200 cm	70 x 23	9.6 Kg	-	
Pro Standard Annexe	CE7311	180 cm	220 cm	70 x 25	7 Kg	-	
Sun Wing 300	CE7024	-	250 cm	83 x 9	12 Kg	-	
Sun Wing 400	CE7026	-	250 cm	83 x 13	16.3 Kg	-	
Sun Wing 500	CE7028	-	250 cm	83 x 13	19.5 Kg	-	































Model	Code	Width	Depth	Pack Size cm	Weight	Min. Weight	
Club AIR Pro 330	AW1002	330 cm	275 cm	97 x 43	26.1 Kg	20.3 Kg	
Club AIR Pro 390	AW1003	390 cm	275 cm	97 x 44.5	27.7 Kg	21.7 Kg	
Club AIR Pro 450	AW1004	450 cm	275 cm	97 x 45.5	30.5 Kg	24.3 Kg	
Pro Tall Annexe	CE7379	180 cm	200 cm	70 x 28	9 K g	-	
Pro Conservatory	CE7380	180 cm	200 cm	70 x 23	9.6 Kg	-	
Pro Standard Annexe	CE7311	180 cm	220 cm	70 x 25	7 Kg	-	





























- more depth, extra space

Taking its cue from the Rally, the Grande AIR Pro shares all the advantages that have made them Europe's favourite inflatable awnings, with a generous three metre depth; this, along with our Dual-Pitch Roof System, ensures you can utilise the entire awning.

Providing relief in hot weather, the awning can be fitted with optional front mesh panels for additional ventilation and the awning can be extended with one of our inflatable Pro Annexe's.











Suitable for caravans with a rail height of 235 - 250 cm









Model	Code	Width	Depth	Pack Size cm	Weight	Weight
Grande AIR Pro 330	AW1007	330 cm	300 cm	97 x 44	26.5 Kg	23.7 Kg
Grande AIR Pro 390	CE7179	390 cm	300 cm	97 x 44.5	27 Kg	24.2 Kg
Pro Tall Annexe	CE7379	180 cm	200 cm	70 x 28	9 Kg	-
Pro Conservatory	CE7380	180 cm	200 cm	70 x 23	9.6 Kg	-
Pro Standard Annexe	CE7311	180 cm	220 cm	70 x 25	7 Kg	-



RALLY ARPUS

- when you need more room

All the features and functions of our Rally AIR Pro with a bit more space. The integral Plus extension is the ultimate in versatility – use it as a wet weather entrance or somewhere to kick off your shoes, or simply for extra living space when you're entertaining. Add the new Sleep-Tite optional inner tent to provide comfortable accommodation for your guests. The awning can be left divided or you can remove the side panel to create one large area.

The extension is inflated at the same time as the rest of the awning through the same inflation point making it as easy to set-up as the rest of our awnings. If the extension covers a caravan window you can open a flap on the rear panel to reveal a window, allowing unimpeded access into the awning from the caravan and the entire rear panel can be rolled back to allow access to any lockers that may be covered by the extension. The Rally AIR Pro Plus is available in 260 and 390 sizes and can be ordered in left and right hand versions (looking at the front of the awning).







L/H





The Rally Plus still allows easy access to side lockers

Suitable for caravans with a rail height of 235 - 250 cm

R/H





Model	Code	Width	Depth	Pack Size cm	Weight	Min. Weight	
Rally AIR Pro 260 Plus L/H	CE7180	450 cm	250 cm	97 x 45.5	30.9 Kg	28.1 Kg	
Rally AIR Pro 260 Plus R/H	CE7181	450 cm	250 cm	97 x 45.5	30.9 Kg	28.1 Kg	
Rally AIR Pro 390 Plus L/H	CE7182	580 cm	250 cm	97 x 47.5	33.4 Kg	30.6 Kg	
Rally AIR Pro 390 Plus R/H	CE7183	580 cm	250 cm	97 x 47.5	33.4 Kg	30.6 Kg	
Pro Tall Annexe	CE7379	180 cm	200 cm	70 x 28	9 Kg	-	
Pro Conservatory	CE7380	180 cm	200 cm	70 x 23	9.6 Kg	-	
Pro Standard Annexe	CE7311	180 cm	220 cm	70 x 25	7 Kg	-	
Extension Inner Tent L/H	CE7412	180 cm	180 cm	-	6.8 Kg	-	
Extension Inner Tent R/H	CE7413	180 cm	180 cm	-	6.8 Kg	-	













Benefiting from our Dual-Pitch Roof System, the Rally AIR Pro offers generous headroom. A large mesh secondary panel behind the right-hand side window provides relief in hot weather. All Rally AIR Pro awnings can be fitted with optional front mesh panels, providing additional ventilation whilst keeping the bugs out and the awning comes ready to accept our Limpet Fix System – an ingenious method of attaching the side walls to the caravan. Available in 200, 260, 330 and 390 sizes.







Model	Code	Width	Depth	Pack Size cm	Weight	Min. Weight	
Rally AIR Pro 200	CE7184	200 cm	250 cm	97 x 38.5	17.1 K g	14.3 Kg	
Rally AIR Pro 260	CE7185	260 cm	250 cm	97 x 40	21.2 Kg	18.4 Kg	
Rally AIR Pro 330	CE7186	330 cm	250 cm	97 x 41	22 Kg	19.2 Kg	
Rally AIR Pro 390	CE7187	390 cm	250 cm	97 x 42	24.8 Kg	22 Kg	
Pro Tall Annexe	CE7379	180 cm	200 cm	70 x 28	9 K g	-	
Pro Conservatory	CE7380	180 cm	200 cm	70 x 23	9.6 Kg	-	
Pro Standard Annexe	CE7311	180 cm	220 cm	70 x 25	7 Kg	-	





Suitable for caravans with a rail height of 235 - 250 cm













Kampa[®] PRO SUNSHINE AIR

- here comes the sun...

The traditional sunshade is made even simpler and safer with the inclusion of our Kampa AirFrame. Sunshades are notorious for catching the wind and, in the worst-case scenario, damaging the caravan. There's no such problem with the Sunshine AIR Pro, the AirFrame inflates in seconds and will never damage the caravan.

We've gone one step further for 2019 by enhancing the Sunshine AIR Pro with optional Sidewall Sets. After a speedy set-up, the Sunshine provides a generous sheltered area; perfect for sitting back and enjoying the vista on long summer evenings.



Model	Code	Width	Depth	Pack Size cm	Weight	
Sunshine AIR Pro 300	AW1008	300 cm	250 cm	70 x 26	7.5 Kg	
Sunshine AIR Pro 400	AW1009	400 cm	250 cm	70 x 27	8.2 Kg	
Sunshine AIR Pro Side Wall Set	AA0003	-	-	108 x 13	6 Kg	
	1	I	I	1	1	











Kampa[®] STORE

- storage made easy

New for 2019, the Kampa Store and Store AIR offer a free-standing storage solution. Generous dimensions make it perfect for keeping your awning clear of furniture and bikes, or for creating the ultimate camping kitchen. The left-hand side can be unzipped and rolled up and features a fixed opaque window. The right-hand side incorporates a large mesh panel with an opaque cover allowing the breeze in on a hot day. This right-hand side panel can also be guyed open to provide weather protected ventilation (guylines not supplied).

The Store's premium material, hard wearing exterior mud wall ensures all your holiday gear is kept safe and well protected from the elements. For extra security up to four optional storm tie-down straps can be fitted.

Available with an aluminium or inflatable frame.











	Code		•	_	Size cm	Weight	
						20.4 Kg	
Store AIR	CT9037	160 cm	240 cm	200 cm	97 x 31	19.85 Kg	

















Height adjustable pegging to suit different model years.





Model	Code	To Fit	Width	Depth	Pack Size cm	Weight
Pop 260 AIR Pro	CE7188	Eriba Puck	260 cm	245 cm	97 x 34	16.75 Kg
Pop 290 AIR Pro	CE7189	Eriba Familia/Silver 310	290 cm	245 cm	97 x 36	18.35 Kg
Pop 340 AIR Pro	CE7190	Eriba Triton/Silver 340	340 cm	245 cm	97 x 37.5	20.54 Kg
Pop 365 AIR Pro	CE7191	Eriba Troll/Eriba Feeling Silver 380/Silver 420	365 cm	245 cm	97 x 38.5	21.4 Kg
Pop AIR Pro Annexe	CE7381	Pop AIR Pro 260	-	-	64 x 26	5.5 Kg
Pop AIR Pro Annexe	CE7383	Pop AIR Pro 290/340/365	-	-	64 x 27	5.9 Kg
Pop AIR Pro Canopy	CE7192	Pop AIR Pro 260	-	-	72 x 10	11.1 Kg
Pop AIR Pro Canopy	CE7193	Pop AIR Pro 290	-	-	72 x 11	11.9 Kg
Pop AIR Pro Canopy	CE7194	Pop AIR Pro 340	-	-	72 x 12	13.8 Kg
Pop AIR Pro Canopy	CE7195	Pop AIR Pro 365	-	-	72 x 12	15 Kg
Weather Protection Strip	CE7328	-	-	-	-	-





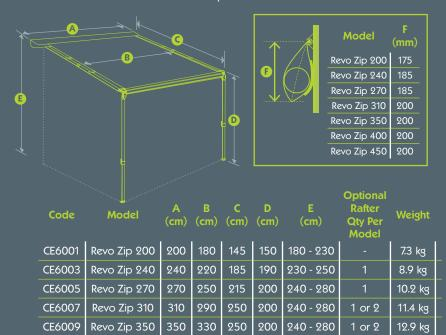
Pop 290 AIR Pro with optional Front Canopy





- roll-out in style...

The Revo Zip offers an alternative solution to our other caravan awnings. It can be left permanently attached to your caravan or motorhome, freeing up storage space and speeding up set up. Once fitted, just open the bag zip, roll the awning out and deploy the two front legs and the two rafters - it's as simple as that. Take down is just as quick. If you're looking for more than just a sunshade, the Revo Zip can be quickly fitted with a Privacy Room that provides comfortable accommodation and protection from the elements.



CE6011

CE6013



400

450

380

430

250

250

200 | 240 - 280

200 240 - 280

14.1 kg

15.9 kg

1.2 kg

Revo Zip 400

Revo Zip 450

CE6015 | Support Rafter

Key Features

- Suitable for caravans and motorhomes with a rail height of up to 280cm
- Quick and simple slide into awning rail
- Frees up interior space as the awning stays connected on the outside
- O Simple, fast set-up and take down legs and roof rafters fold out of front rail
- Seven sizes available
- Class leading projection
- 500 g/m² weatherproof, colourfast and durable roof with anti-scratch coating. Attractive grey print both sides.
- Complete with guylines and pegs
- Extra strong, durable, adjustable aluminium frame
- Storage bag: light grey 480 g/m² PVC coated polyester
- Optional aluminium support raftersOptional sun
- Optional privacy room (not 200 model)



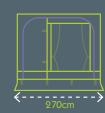
Optional sun screen

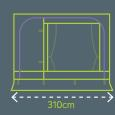


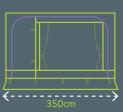


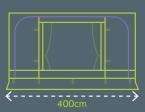


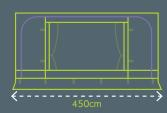












Key Features

- Side walls simply zip to the Revo roof
- Front wall slides into channel on the Revo front rail and zips to the side walls
- Side walls can be attached to the vehicle side using the Limpet™ Fix System or by using rear upright poles
- Height of side walls can be varied to suit different height vehicles with a rail height of between 240 -270 cm
- Complete with curtains on easy-slide track
- Zip-out side and front panels
- Side doors with mesh panels behind

Optional Equipment

- Limpet™ Fix Kit
- Rear upright pole set steel or aluminium
- Draught skirt
- Wheel arch cover (single or double)

Specification

- Walls: 210D Weathershield™ F/R UV 3000mm HH
- Windows: Crystal Clear
- Mudwall: 390g/m² coated polyester
- Complete with pegs, instructions and oversized carry bag





Why buy a framed Kampa awning?

Although they are becoming increasingly popular, we understand that not everyone wants an inflatable awning. Kampa pioneered premium quality poled awnings and they quickly became the bestselling awnings of their type.

There's a Kampa poled awning to suit most budgets, from the original Rally through to the Ace - would you really want anything less on your caravan? No other lightweight awnings are so advanced in their design and quality or as easy to set up as a Kampa.

These conventionally framed awnings are unique in offering adjustable front legs, these are absolutely essential to ensure a good fit between your awning and caravan. The diagram explains why your poled awning should have adjustable legs.

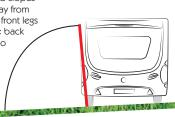


Poled awning without adjustable legs

When the ground slopes upwards away from the caravan, the front legs are pushed upwards pulling the back of the awning away from the caravan.

When the ground slopes downwards away from the caravan, the front legs drop making the back of the awning too close to the caravan.

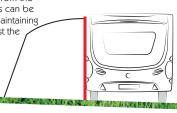




The advantage of adjustable legs on the Rally

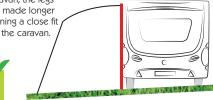
When the ground slopes upwards away from the caravan, the legs can be made shorter maintaining a close fit against the caravan.





When the ground slopes downwards away from the caravan, the legs can be made longer maintaining a close fit against the caravan.







- a new twist

As well as inflatable technology, Kampa are at the forefront of conventional awning design. The Ace Pro showcases all that's best in lightweight awning design and function. The awning is 400cm wide and a very generous 300cm deep, big enough for an extended holiday and an ideal replacement for a full awning whilst remaining simple to set up and is no more difficult than one of our smaller poled awnings All front and side panels can be zipped out and an optional annexe can be zipped into either or both sides.

The view out is amazing, through the skylights in the roof and the large panoramic windows. Unusually, for a lightweight awning, the Ace Pro comes with conventional curtains that gives an impression of sheer elegance. The Ace Pro is designed to accept all our latest options including a roof lining and the accessories that attach to the fitted AccessoryTrack™. To keep the payload down the frame is manufactured in aluminium.



Suitable for caravans between the height of 235 - 250 cm







Model	Code	Width	Depth	Pack Size cm	Weight
Ace 400	CE740465	400 cm	300 cm	97 x 43	24 Kg
Rally Pro/ Ace Pro Annexe	CE740515	160 cm	220 cm	65 x 19	6.6 K g



Kampa RALLY

- for the most discerning

For the discerning caravanner who demands the finest lightweight awnings we have combined the superlative features of classic and lightweight awnings to produce a hybrid that gives you the best of both worlds. The awning is produced in extra-high quality Weathershield™ Pro material that looks and feels like a traditional material but has all the benefits of modern technology.

We've made improvements to the latest models to ensure that the Rally Pro remains the best lightweight awning available. Refreshed for 2019, the Rally Pro now features an aluminium frame, drastically reducing the weight of the awning and preventing corrosion. The front legs remain adjustable to ensure a perfect pitch every time.

The Rally Pro is available in a striking Grey/Charcoal colour combination; this look is complemented by the curtains, for both the front and side windows, that slide on an easy-run track. There's a Rally Pro awning to suit all caravans and purposes, whether it's the 200 for a quick weekend away or the 390 for an extended holiday. Whichever size you choose you can be sure that it's quick and easy to set-up.

Zip-out side panels offer even more flexibility. The side panels are interchangeable, allowing you to change the door positions on your awning and an optional annexe can be zipped into either or both sides. The annexe is also simple to set-up and comes complete with an inner tent. It creates excellent additional accommodation or can be used for extra storage.

Further customisation is available with our range of optional equipment including our organisers and hanging rails that can be attached to our AccessoryTrack $^{\text{TM}}$, pre-fitted to all Rally Pro awnings.

















Model	Code	Width	Depth	Pack Size cm	Weight	
Rally Pro 200	AW0005	200 cm	250 cm	75 x 31	15.9 Kg	
Rally Pro 260	AW0006	260 cm	250 cm	80 x 31	19 Kg	
Rally Pro 330	AW0007	330 cm	250 cm	85 x 31	19.6 Kg	
Rally Pro 390	8000WA	390 cm	250 cm	80 x 33	23.4 Kg	
Rally Pro/ Ace Pro Annexe	CE740515	160 cm	220 cm	65 x 19	6.6 Kg	

Suitable for caravans between the height of 235 - 250 cm

Sabre LINK READY

Kampa[®] RALLY



- the original and still the best

The awning that started it all and spawned all other Kampa awnings. Its DNA can be seen throughout the range. Refreshed for 2019, steel front upright poles have been replaced with aluminium, lightening the load and preventing corrosion. The Rally retains its unique adjustable front legs, ensuring a perfect pitch every time. This is the latest format, available in four very useful sizes. From the compact 200, useful for weekend and overnight stays, right up to the full size 390, which is ideal for a large family and be used as a replacement for your traditional awning. Whatever the size, they're all incredibly lightweight and easy to set up with the majority of the set-up done from the outside of the awning. As with all Kampa awnings, the Rally is made from premium materials that will never let you down. It's quick to dismantle and packs into an oversized carry bag with compression straps.





Model	Code	Width	Depth	Pack Size cm	Weight	
Rally 200	AW0001	200 cm	250 cm	75 x 27	14.2 Kg	
Rally 260	AW0002	260 cm	250 cm	80 x 29	16.6 Kg	
Rally 330	AW0003	330 cm	250 cm	85 x 30	17 Kg	
Rally 390	AW0004	390 cm	250 cm	80 x 32	22 Kg	









Pro Poled Annexe

Useful for extra guests, grandchildren or for storage. Complete with an inner tent. Suitable for the Rally Pro and Ace Pro poled awnings.



Poled Annexe

Code

CE740515

Pro Standard Annexe

Useful for extra guests, grandchildren or for storage. Complete with an inner tent. Suitable for all Pro AIR awnings*.

Pro Standard Annexe

Code

CE7311

Pro Conservatory Annexe

Perfect for those days when it's too chilly to sit outside. Suitable for all Pro AIR awnings*.



Pro Conservatory Annexe

Cod

CE7380

Tall Annexe

Extra headroom and a rear door. Complete with inner tent and dividing curtain.
Suitable for all AIR awnings*. Available in Pro and All-Season versions.



Pro Tall Annexe All-Season Tall Annexe Code (

CE7379 CE7378

Canopy/Sun Wing

Provides a large shaded area for comfortable outdoor living.





Canopy/Sun Wing suitable for:	Code
Ace AIR Pro 300	CE7024
Ace AIR Pro 400	CE7026
Ace AIR Pro 500	CE7028
Frontier AIR Pro 300	CE7024
Frontier AIR Pro 400	CE7026
Pop AIR Pro 260	CE7192
Pop AIR Pro 290	CE7193
Pop AIR Pro 340	CE7194
Pop AIR Pro 365	CE7195

 * Excludes Frontier AIR Pro, Pop AIR Pro (see product page for annexes), Sunshine AIR Pro

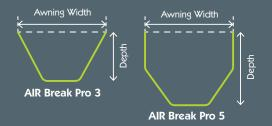


- breaking new ground

The world's first inflatable windbreak. Simply peg and pump, never has a windbreak been easier to set-up! The AIR Break Pro can be used free-standing or connected to the front of our awnings to create a fully enclosed area – great for keeping dogs in!

Utilising our unique AirFrame system with single point inflation, the AIR Break Pro is surprisingly sturdy in the wind and its striking colour combination and use of Weathershield $^{\rm M}$ Pro material make it a great match for our AIR Pro awnings. A window panel runs throughout the windbreak allowing visibility out.

The AIR Break Pro is available in 3 and 5 panel versions. The AIR Break Pro 3 is designed to fit awnings between 200 to 330 cm wide and the AIR Break Pro 5 is designed to fit awnings between 330 to 500 cm wide.



Model	Awning Width	AIR Break Pro Depth*
AIR Break Pro 3	200 cm	200 cm
AIR Break Pro 3	260 cm	195 cm
AIR Break Pro 3	300 cm	190 cm
AIR Break Pro 3	330 cm	185 cm
AIR Break Pro 5	330 cm	275 cm
AIR Break Pro 5	390 cm	250 cm
AIR Break Pro 5	450 cm	240 cm
AIR Break Pro 5	500 cm	230 cm

Model				Size cm		
AIR Break Pro 3						
AIR Break Pro 5	WB0005	140 cm	840 cm	83 x 31	10.8 Kg	



* Approximate depth







Kampa CRO WINDBREAK

- better than ever

The Pro Windbreak gives you vital protection from the wind. Made in the same material as our Pro awnings, it is quick to set-up and is supported with adjustable support bars. The windbreak provides a level of privacy and Crystal Clear transparent panels mean that you're not completely cut-off from your surroundings.

Improved for 2019, the Pro Windbreak now features an aluminium frame; this massively reduces the weight of the windbreak and helps prevent corrosion. Additionally, Pro Windbreaks can now be connected using figure-of-8 strips (AC0325), to create a larger protected area. If you wish to create an enclosed area, a zip-up door panel is also available to allow access.

Model	Code	Height	Length	Pack Size cm	Weight	
Pro Windbreak - 1 Panel	WB0007	140 cm	153 cm	100 x 13	3.65 K g	
Pro Windbreak - 3 Panel	WB0001	140 cm	460 cm	100 x 16	10.7 Kg	
Pro Windbreak - 5 Panel	WB0002	140 cm	765 cm	100 x 19	16.3 K g	
Pro Windbreak Door	WB0003	-	-	55 x 8	1 Kg	













Roof Lining

A fantastic accessory available for most of our range that simply clips in. Insulates the roof, making the awning cooler in hot weather and warmer in the cold. Recommended for early and late season to minimise the effects of condensation. Skylights can be covered or zipped open.



Roof Lining suitable for:	Code	
Ace AIR All-Season 400	CE7448	
Grande AIR All-Season 330	AA1001	
Grande AIR All-Season 390	CE7422	
Frontier AIR Pro 300	CE7444	
Frontier AIR Pro 400	CE7446	
Ace AIR Pro 300	CE7419	
Ace AIR Pro 400	CE7420	
Ace AIR Pro 500	CE7421	
Club AIR Pro 330	AA1004	
Club AIR Pro 390	AA1005	
Club AIR Pro 450	AA1006	
Club AIR Pro 390 Plus	AA1005	
Grande AIR Pro 330	AA1001	
Grande AIR Pro 390	CE7422	
Rally AIR Pro 260 Plus	CE7416	
Rally AIR Pro 390 Plus	CE7418	
Rally AIR Pro 200	CE7415	
Rally AIR Pro 260	CE7416	
Rally AIR Pro 330	CE7417	
Rally AIR Pro 390	CE7418	
Ace Pro	CE740429	
Rally Pro 200	CE740421	
Rally Pro 260	CE740423	
Rally Pro 330	CE740425	
Rally Pro 390	CE740427	







Mesh Panel Set

Ideal for warm weather, to keep insects out and provide shade, but still allow air to flow through to keep you cool. Each panel simply zips into the front of your awning. The zip-in panels fit behind the front panels and can remain in place. Available in complete sets (up to three panels).

Suitable for:	Code	
Ace AIR All-Season 400	CE7408	
Grande AIR All-Season 330	CE7393	
Grande AIR All-Season 390	CE7394	
Frontier AIR Pro 300	CE7407	
Frontier AIR Pro 400	CE7408	
Ace AIR Pro 300	CE7407	
Ace AIR Pro 400	CE7408	
Ace AIR Pro 500	CE7409	
Club AIR Pro 330	AA2001	
Club AIR Pro 390	AA2002	
Club AIR Pro 450	AA2003	
Club AIR Pro 390 Plus	AA2002	
Grande AIR Pro 330	CE7393	
Grande AIR Pro 390	CE7394	
Rally AIR Pro 260 Plus	CE7392	
Rally AIR Pro 390 Plus	CE7394	
Rally AIR Pro 200	CE7391	
Rally AIR Pro 260	CE7392	
Rally AIR Pro 330	CE7393	
Rally AIR Pro 390	CE7394	











Easy Tread



Key Features of Kampa Carpets

- Breathable fabric ensures that underlying grass is not killed
- Close-weave allows air to circulate whilst stopping insects, worms and worm casts from coming through
- Exceptionally hardwearing, rot proof and UV stabilised
- Easy to clean just hose down

Elegance Carpet

- Hard-wearing
- Attractive three-tone weave
- Can be trimmed using scissors
- Warm, non-slip finish
- Complete with carry bag

Continental Cushioned Carpet

- Heavy duty but lightweight
- Attractive striped weave in contemporary colours to complement your awning
- Warm, cushioned non-slip finish
- Very easy to fold
- Complete with carry bag

Easy Tread Carpet

- Hard-wearing with attractive two-tone weave
- Warm, non-slip finish
- Hemmed for extra strength
- Complete with carry bag



Suitable For
Ace AIR All-Season 400
Grande AIR All-Season 330
Grande AIR All-Season 390
Grande AIR Extension
Frontier AIR Pro 300
Frontier AIR Pro 400
Frontier AIR Extension Set
Ace AIR Pro 300
Ace AIR Pro 400
Ace AIR Pro 500
Club AIR Pro 330
Club AIR Pro 390
Club AIR Pro 450
Club AIR Pro 390 Plus
Club AIR Plus Extension
Grande AIR Pro 330
Grande AIR Pro 390
Rally AIR Pro 260 Plus
Rally AIR Pro 390 Plus
Rally AIR Plus Extension
Rally AIR Pro 200
Rally AIR Pro 260
Rally AIR Pro 330
Rally AIR Pro 390
Pop AIR Pro 260
Pop AIR Pro 290
Pop AIR Pro 340
Pop AIR Pro 365
Ace Pro 400
Rally/Rally Pro 200
Rally/Rally Pro 260
Rally/Rally Pro 330
Rally/Rally Pro 390
Revo Zip 240
Revo Zip 270
Revo Zip 310
Revo Zip 350
Revo Zip 400

Revo Zip 450

Continenta
Cushioned
Carpet

Elegance

Carpet

		3,
Code	Code	Code
113132	111734	111130
113147	111757	
113148	111756	
113154	111758	
113130	111736	111129
113132	111734	111130
113146	111754	
113130	111736	111129
113132	111734	111130
113134	111738	111131
113150	111759	
113151	111760	
113152	111761	
113151	111760	
113153	111762	
113147	111757	
113148	111756	
113122	111722	111122
113126	111726	111124
113128	111752	
113120	111720	111120
113122	111722	111122
113124	111724	111123
113126	111726	111124
	111744	
	111746	
	111748	
	111750	
113132	111734	111130
113120	111720	111120
113122	111722	111122
113124	111724	111123
113126	111726	111124
	111763	
	111764	
	111765	
	111766	
	111767	
	111678	

SabreLink[™] - the effective lighting solution for your awning

An exciting accessory for your awning, the SabreLink $^{\text{IM}}$ lighting system ensures you're never in the dark. The system allows you to link up to three lights together - that's 450 LED's. Each of our AirFrame awnings is SabreLink $^{\text{IM}}$ ready and can accept lights on the front AirPoles and also the centre poles. An Ace AIR Pro 400, for example, could have three lights along the front and another three in the centre. Each system is controlled using a remote control that allows you to switch the lights on and off and also dim and brighten them. In our poled awnings the lights can be hung from the horizontal poles using the 'S' hooks provided.

SabreLink™ Specifications

- Available as Starter and Add-On kits
- Up to three lights can link together
- Operated using a remote control
- Brightness can be adjusted
- Velcro tabs on all Kampa AIR awnings from 2016 for easy fitting
- Ocan be hung in other awnings using the hooks supplied
- 150 super bright LED bulbs never need replacing
- 5 metre cable (Starter kit)
- 1.2 metre long
- Complete with mains adaptor in Starter Kit (Euro version available)
- S-hooks included for other awnings and tents

Model	Length	Number of LEDs	Code	
SabreLink 150 Starter Kit	120 cm	150	LG1031	
SabreLink 150 Add-On Kit	120 cm	150	LG1032	
SabreLink 48 Starter Kit	80 cm	48	LG1041	
SabreLink 48 Add-On Kit	80 cm	48	LG1042	
SabreLink 30 Starter Kit	48 cm	30	LG1033	
SabreLink 30 Add-On Kit	48 cm	30	LG1035	
12V Adapter	5 m	-	LG1039	
NEW! Add-on Extension Lead	3 m	-	LG1027	
SabreLink 150 Carry Bag	-	-	LG1029	













AccessoryTrack™ Hanging Rail

Attaches to the AccessoryTrack $^{\text{TM}}$ on some of our awnings. Provides essential hanging space and can be used with our Jack Hanger to provide hooks (as shown).

Code

CE740357

AccessoryTrack™ Organisers

There's never enough storage space in an awning, so these handy organisers are perfect for smaller items helping keep your awning tidier and your essential holiday items easier to find. The organisers simply slide onto the AccessoryTrackTM on selected models.



Organiser Code CE740359
Pro Organiser Code CE7460

Wheel Arch Covers

Available in single and double sizes. Includes storage pockets. Simple to fit using the Limpet™ Fix System.

Code	AC0330 (single grey)
Code	AC0331 (single black)
Code	AC0332 (double grey)
Code	AC0333 (double black)

Pro Organiser Draught Skirt

Make use of the space under your caravan by utilising the two large storage compartments and two useful pockets. Length: 4-6m (cut to length) / 60cm drop.

Code

AC0304




Provides vital hanging space for towels,

jackets and clothing. Ideal for use with our optional Jack Hanger (shown). The rail simply clips to the connection in the awning and to the front pole.

Cod

CE740355





Rear Upright Poles

Most of our awnings come complete with sewn-in bumper pads that create a seal between the awning and caravan. The seal can be enhanced by using one of our Rear Upright Pole Sets. Steel or deluxe aluminium sets available.







Packing Pads

Fills the gap between the air poles and the caravan to create a tauter roof and help shed water. Supplied in packs of eight. Use as many as required.

Code

CE7300



Monsoon Poles

Designed to fit our poled awnings, the Monsoon Pole adds extra tensioning for the roof panels; particularly useful in wet weather. Supplied as a complete aluminium set for the Ace.

Rally/ Rally Pro	Code	CE750354	
Ace Pro	Code	CE750353	





Limpet™ Fix System

An ingenious way of attaching the rear wall of your awning to your caravan, most Kampa AIR awnings come Limpet™ Fix Ready. Simply attach the Limpet through the precut holes in the rear of the awning and fasten to a smooth caravan surface. There are four holes each side of the awning. Limpets come in a pack of eight. Extra holes, to suit your caravan, can be made using the Kampa Limpet Hole Punch.



Pack of 8 Limpets Code AC0320 Limpet Hole Punch Code AC0322

Excludes Pop AIR Pro & Sunshine AIR Pro. No suitable for use on decals







Inner Tent

Add sleeping accommodation to your awning.

1	Code	ltem
C	E7401	Universal Two-Berth Inner Tent
CE	740352	Two-Berth Inner Tent suitable for Rally 200 (Poled and AIR)





Repair Kits

If your awning becomes damaged it can be repaired on-site using one of our repair kits.

repaired on site using one of our repair kids.		
ltem		
Awning & Tent Repair Tape - 7.5 x 50 cm		
Repair Solution - 3 x 5g Tubes		
Seam Sealant - 60ml Tube		
Inflatable Repair Kit		
Tent & Awning Repair Kit		
Awning and Tent Cleaner - 1 L		



Storm Tie Down Kit

All our awnings come ready fitted with attachments to accept our Storm Tie Down Kit. If you're expecting particularly windy weather these will assist the guy lines already fitted to the awning. Supplied in pairs complete with large pegs.

dard equipment on

Code CE740356



Gale 12V Electric Pump

12V electric pump designed specifically for use with Kampa AIR awnings. Simply plug into a 12V power source using the extra long cable, set the required PSI and let the pump take care of the rest.

	Model	Time to Inflate to 9 psi
xample imes	Rally AIR Pro 260	3 min 25 sec
	Rally AIR Pro 390	3 min 51 sec
	Ace Air Pro 400	4 min 50 sec
	Frontier AIR Pro 400	5 min 58 sec

Suitable for all Kampa AirFrame products







Downdraught 2.2 Hand Pump

Supplied with all our AIR awnings. The pump is taller so you don't need to bend down as far. Because it only works on the down stroke, it requires a lot less effort – you'll certainly notice the difference.

Code PU0209



Downdraught



Code

FT0300

Luxury

7 position backrest.

Aluminium frame. Load capacity: 150kg. Weight: 5kg.

Code

FT0302

Comfort 6 position backrest. Load capacity: 150kg. Weight: 5.2kg.

the Firenze range

A range of extremely comfortable relaxers with a clean, classic look in padded hard-wearing 600D polyester.











the Adriatic range

Opulence

Bungee cord

suspension

Load capacity:

Weight: 9kg. Reclines to

back position.

Tealicious

Go Green FT0340

Code

FT0354

system.

150kg.

fully laid

A range of comfortable relaxers with Dura-Mesh™ fabric that makes them waterproof, easy to dry and practical. All models available in refreshing Go-Green and Tealicious colours.

















the Modena range

A range of comfortable relaxers with padded soft-touch Dura-Mesh $^{\rm TM}$ fabric that makes them waterproof, easy to dry and practical.





Stable

Stool + Table = Stable.

Load capacity:

30kg for table/

80kg for stool.

















© 2018 Kampa UK Limited, Witham, CM8 3EU, UK Kampa is a registered trademark

With thanks to:

Homestead Lake Park

Homestead Caravans & Outdoor Leisure

De Vossenhoek Caravan & Recreatie

Any photographs/diagrams are for illustration purposes only. Any sizes and specifications quoted are approximate and are given as an indication only. Kampa UK Limited reserves the right to alter specifications as considered necessary and without notice. The Club, Frontier, Rally, Rally Plus, Grande, Pop and Ace are registered designs exclusive to Kampa UK Limited.

CA-EN-0918-Rev.B

